ANZ-Roy Morgan Australian Consumer Confidence Media Release

12 April 2023



This is not personal advice. It does not consider your financial situation or goals. Please refer to the Important Notice.

Contributors Catherine Birch Senior Economist Catherine.Birch@anz.com

Arindam Chakraborty

Junior Economist Arindam.Chakraborty@anz.com

Contact research@anz.com

Twitter

@ANZ_Research

@cfbirch

@arindam_chky

Series available at **Bloomberg**AU: ALLX AUANZ <GO>
NZ: ALLX NZANZ <GO>

Previous reports available to subscribers on ANZ Research

*From 3 January 2022, the interviews for the consumer confidence survey have taken place Monday to Sunday. Previously they were done at the weekend (Saturday and Sunday).

Consumer confidence improves a little after RBA pause

- Consumer confidence increased by 1.1pts, its third consecutive weekly increase, but is still very weak. Among the mainland states, confidence rose in Victoria, Queensland, SA and WA, while it fell in NSW.
- 'Weekly inflation expectations' dropped 0.6ppt to 5.1%. Its four-week moving average fell to 5.5% from 5.7%.
- Three of the five subindices increased, led by 'Time to buy a major household item' which climbed 2.9pts.
- 'Current financial conditions' were unchanged with the subindex below 70 for a fifth consecutive week. 'Future financial conditions' gained 2.0pts after a 3.1pt rise the week before.
- 'Current economic conditions' were up 1.5pts, but 'Future economic conditions' declined 1.0pt after a 3.0pt rise the previous week.

ANZ-Roy Morgan Consumer Confidence and inflation expectations

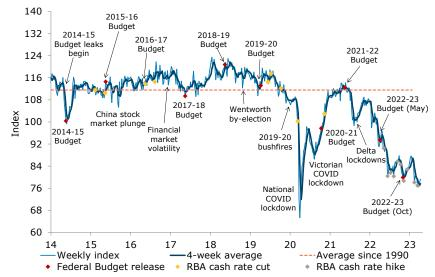
Last week (3-9 Apr)	Weekly change, pts	Four-week average	Monthly average since 1990	Inflation expectations (four-week ma)
79.3	+1.1	77.7	111.6	5.5%

The weekly ANZ-Roy Morgan Australian Consumer Confidence Rating is based on 1,506 interviews conducted online and over the telephone during the week to Sunday*. Not seasonally adjusted. Further data history on page 6.

ANZ Senior Economist, Catherine Birch, commented:

Consumer confidence rose 1.1pts after the RBA kept the cash rate on hold at its April meeting. Unsurprisingly, this was the most positive result following an RBA meeting since before rate hikes began in May last year, with the gain led by those paying off their mortgage (+3.9pts). This was also the first time confidence had increased for three consecutive weeks since November 2022, with a cumulative rise of 2.8pts since mid-March. But overall confidence is still very weak, stuck below 80pts for a sixth consecutive week. Household inflation expectations dropped 0.6ppt to 5.1%, the lowest since mid-February, with a range of data confirming Australia has passed peak annual inflation.

Consumer confidence rose 1.1pts



Source: ANZ-Roy Morgan, ANZ Research



Figure 1. 'Weekly inflation expectations' four-week average declined to 5.5%

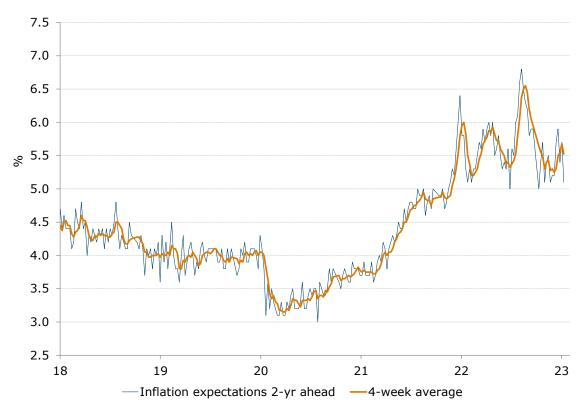
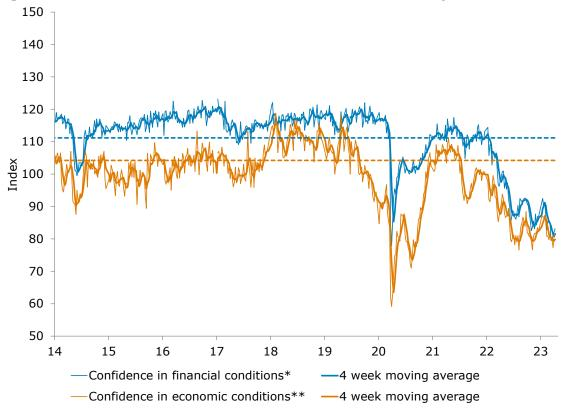


Figure 2. Confidence in both financial and economic conditions improved



^{*}Financial conditions index is an average of 'financial situation compared to a year ago' and 'financial situation next year' sub-indices. **Economic conditions index is an average of 'economic conditions in 12 months' and 'economic conditions in five years' sub-indices.



Figure 3. 'Current financial conditions' were unchanged

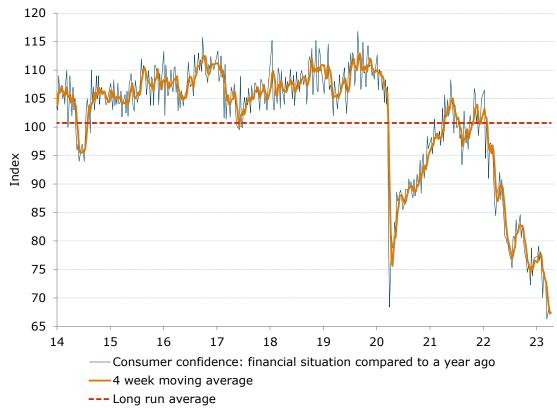


Figure 4. 'Future financial conditions' increased by 2.0pts

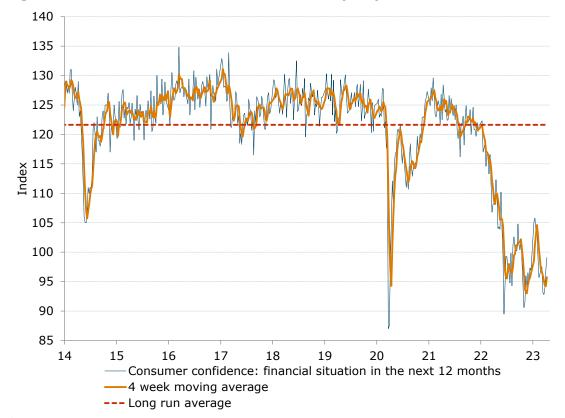




Figure 5. 'Current economic conditions' gained 1.5pts

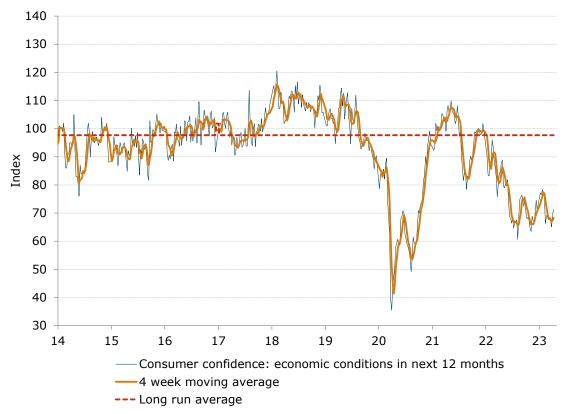


Figure 6. 'Future economic conditions' fell 1.0pts

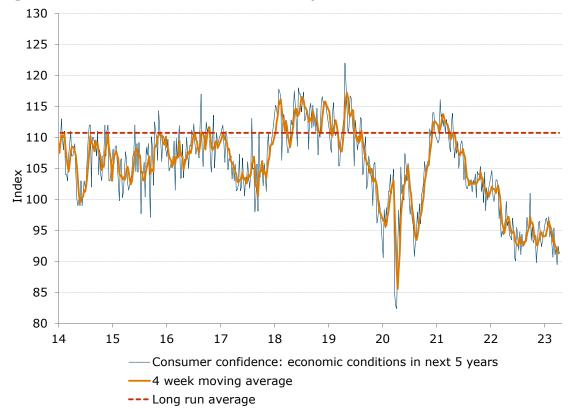




Figure 7. 'Time to buy a major household item' rose 2.9pts





Table 1. ANZ-Roy Morgan Australian Consumer Confidence

			1. Financial			4.	5. Time to	
	Last week	4-week moving average	situation compared to a year ago	2. Financial situation next year	3. Economic conditions next year	Economic conditions next 5 years	buy a major household item	6. Inflation expectations 2-yea ahead (%)
Avg since 2001	115		102	124	102	112	122	
2001 2010 avg	115 124	-	102 101	124 127	103 124	113 130	132 139	- 5.7
2010 avg	114	-	97	117	101	116	140	6.0
2012 avg	113	_	99	118	97	113	138	5.8
2013 avg	119	-	104	128	106	118	139	5.0
2014 avg	111	-	104	121	94	106	132	4.9
2015 avg	112	-	107	124	94 99	106	131	4.4
2016 avg 2017 avg	115 114	-	109 105	127 124	100	108 105	134 135	4.1 4.4
2018 avg	119	_	108	126	109	113	135	4.4
2019 avg	114	-	109	126	101	109	126	4.0
2020 avg	96	-	92	117	69	100	102	3.5
2021 avg	108	-	101	123	98	106	113	4.2
9-Jan-22	106.0 97.9	107.5 105.1	106.5 94.5	122.3 117.0	90.5 83.6	104.7 100.6	105.8 93.7	4.9 4.9
16-Jan-22 23-Jan-22	100.1	103.1	100.5	117.0	83.2	99.7	99.6	5.0
30-Jan-22	101.8	101.5	98.7	118.7	88.1	100.8	102.3	4.7
6-Feb-22	99.9	99.9	91.0	114.6	87.8	103.2	103.0	4.8
13-Feb-22	103.2	101.3	97.0	117.0	96.0	103.1	102.8	5.0
20-Feb-22	101.8	101.7	97.2	116.2	93.6	102.0	100.1	5.1
27-Feb-22 6-Mar-22	99.2 100.1	101.0 101.1	96.4 96.5	113.3 116.6	88.9 86.1	96.9 99.0	100.5 102.5	5.3 5.2
о-маг-22 13-Mar-22	95.8	99.2	96.5 91.5	111.9	80.1 82.7	93.9	99.0	5.2 5.6
20-Mar-22	91.2	96.6	86.6	106.8	75.7	94.9	92.2	6.0
27-Mar-22	91.1	94.6	84.4	108.1	80.3	94.3	88.2	6.4
3-Apr-22	93.4	92.9	88.0	108.3	84.1	95.2	91.2	5.8
10-Apr-22	94.6	92.6	89.0	109.4	84.7	96.9	92.7	5.8
17-Apr-22 24-Apr-22	96.8 96.5	94.0 95.3	89.3 92.1	112.3 109.8	87.9 88.8	99.7 95.8	94.9 95.9	5.3 5.1
1-May-22	90.7	93.3 94.7	92.1 87.3	104.0	79.6	96.5	86.0	5.3
8-May-22	90.5	93.6	90.8	104.3	79.0	94.2	84.1	5.1
L5-May-22	89.3	91.8	86.8	103.9	80.2	94.0	81.8	5.3
22-May-22	90.8	90.3	84.4	110.2	80.6	93.5	85.5	5.3
29-May-22	90.7	90.3	80.7	104.1	81.8	97.0	90.1	5.5
5-Jun-22	87.0	89.5	80.5	99.6	74.1	95.0	85.9	5.7
12-Jun-22 19-Jun-22	80.4 81.7	87.2 85.0	79.7 79.5	89.5 94.1	68.8 68.1	90.6 90.1	73.5 76.5	5.6 5.9
26-Jun-22	84.7	83.5	79.5 78.2	99.3	66.4	95.5	84.0	5.7
3-Jul-22	83.7	82.6	77.3	99.2	68.4	94.0	79.5	5.9
10-Jul-22	81.6	82.9	76.8	96.7	64.6	91.8	78.1	6.0
17-Jul-22	81.8	83.0	75.3	96.8	67.2	94.8	75.0	5.8
24-Jul-22	82.4	82.4	80.5	94.8	66.9	91.1	78.9	6.0
31-Jul-22 7-Aug-22	84.1	82.5	80.9	99.8	67.6 60.7	94.4	77.7	5.5 5.6
7-Aug-22 14-Aug-22	80.3 84.2	82.2 82.8	79.4 83.7	94.3 101.2	69.1	92.4 93.0	74.6 74.2	5.8
21-Aug-22	85.6	83.6	81.2	102.6	74.9	93.1	76.0	5.5
28-Aug-22	85.0	83.8	82.1	100.7	75.6	94.6	71.8	5.3
4-Sep-22	86.1	85.2	83.3	100.2	76.4	97.1	73.5	5.4
11-Sep-22	85.7	85.6	84.6	100.3	74.5	95.2	73.9	5.3
18-Sep-22	86.0	85.7	80.5	104.8	72.4	95.3	76.6	5.6
25-Sep-22 2-Oct-22	87.8 85.5	86.4 86.3	82.4 81.2	101.4 100.4	75.9 70.1	101.0 93.4	78.5 82.3	5.0 5.6
9-0ct-22	84.6	86.0	78.3	102.2	68.0	95.5	78.7	5.5
16-Oct-22	82.2	85.0	77.5	98.5	68.4	93.0	73.8	6.0
23-Oct-22	81.1	83.4	76.7	94.6	67.4	93.6	73.3	6.1
30-Oct-22	79.9	82.0	74.5	90.6	64.5	94.3	75.3	6.6
6-Nov-22	78.7	80.5	75.6	91.5	63.5	89.8	73.0 71.6	6.8
13-Nov-22 20-Nov-22	80.8 81.6	80.1 80.3	75.0 72.3	96.0 93.9	68.9 67.2	92.5 96.2	71.6 78.2	6.5 6.3
27-Nov-22	83.1	81.1	72.3 78.8	96.5	67.2	96.5	76.2 76.6	6.2
4-Dec-22	82.7	82.1	73.9	94.7	70.3	93.7	80.6	5.8
11-Dec-22	82.9	82.6	76.6	97.3	74.6	92.4	73.8	5.9
L8-Dec-22	82.5	82.8	77.1	96.8	71.1	93.5	74.0	5.9
8-Jan-23	87.4	83.9	77.3	105.1	77.2	96.8	80.5	5.0
15-Jan-23 22-Jan-23	87.7 85.9	85.1 85.9	79.1 76.6	105.8 103.5	76.5 78.3	97.0 95.1	79.9 75.8	5.4 5.7
22-Jan-23 29-Jan-23	85.9 86.8	85.9 87.0	78.1	103.5	78.3 77.3	95.1 97.2	75.8 77.2	5.7
5-Feb-23	83.6	86.0	74.9	99.4	75.6	94.0	74.3	5.4
12-Feb-23	78.1	83.6	70.0	95.7	66.3	95.2	63.3	5.5
19-Feb-23	80.4	82.2	74.9	96.3	69.1	92.8	69.0	5.1
26-Feb-23	80.0	80.5	74.2	97.2	68.8	90.7	69.1	5.2
5-Mar-23	79.9	79.6	72.7	97.5	67.6	95.4	66.4	5.2
12-Mar-23	77.0	79.3	66.3	93.1	67.9	91.1	66.5	5.7
19-Mar-23 26-Mar-23	76.5 76.6	78.4 77.5	67.2 68.2	92.8 94.0	67.2 65.1	92.1 89.5	63.0 65.9	5.9 5.4
2-Apr-23	78.2	77.3 77.1	67.2	94.0 97.1	69.7	92.5	64.5	5.7
9-Apr-23	79.3	77.7	67.2	99.1	71.2	91.5	67.4	5.1

Important notice

[4 April 2019]

This publication is published by Australia and New Zealand Banking Group Limited ABN 11 005 357 522 (ANZBGL) in Australia. This publication is intended as thought-leadership material. It is not published with the intention of providing any direct or indirect recommendations relating to any financial product, asset class or trading strategy.

The information in this publication is not intended to influence any person to make a decision in relation to a financial product or class of financial products. It is general in nature and does not take account of the circumstances of any individual or class of individuals. Nothing in this publication constitutes a recommendation, solicitation or offer by ANZBGL or its branches or subsidiaries (collectively "ANZ") to you to acquire a product or service, or an offer by ANZ to provide you with other products or services. All information contained in this publication is based on information available at the time of publication. While this publication has been prepared in good faith, no representation, warranty, assurance or undertaking is or will be made, and no responsibility or liability is or will be accepted by ANZ in relation to the accuracy or completeness of this publication or the use of information contained in this publication. ANZ does not provide any financial, investment, legal or taxation advice in connection with this publication.